WOODWRIGHTS



DINING

SBR T01 Dining Table

A tactile dining table composed of solid timber slabs, defined by negative detailing through the centre of the tabletop and legs.

Designed in collaboration with Seear-Budd Ross

DIMENSIONS

2500W 740H x 2500W x 1005D 2700W 740H x 2700W x 1005D 2700W x 1205D 740H x 2700W x 1205D 3000W 740H x 3000W x 1005D 3000W x 1205D 740H x 3000W x 1205D

SPECIFICATIONS

- Solid ash or oak timber
- 5mm negative detail through centre of top, faces and ends of leg frames
- 5% extra matt lacquer available on Sand Oak, Organic Oak, Mid Brown Ash
- 40mm thick top
- Fully assembled with delivery option 2
- Base sent separate to the top and requires some simple assembly using the hardware and instructions provided

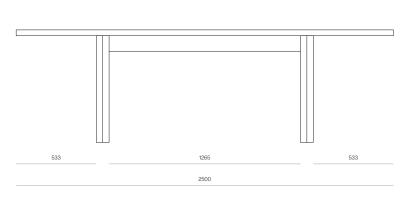
Made to order in New Zealand by Woodwrights

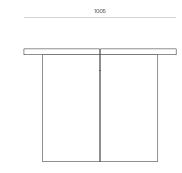
SBR T01 DINING TABLE - 2500W

CODE


9159

6 SEATER





740



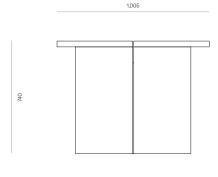
SBR T01 DINING TABLE - 2700W

CODE

8865

6-8 SEATER





SBR T01 DINING TABLE - 2700W X 1250D CODE 10392 8-10 SEATER 1,205 633 1,265 633 2,700 SBR T01 DINING TABLE - 3000W CODE 9191 10 SEATER 1,005 500 3,000

PRODUCT SPECIFICATION SHEET WOODWRIGHTS.CO.NZ

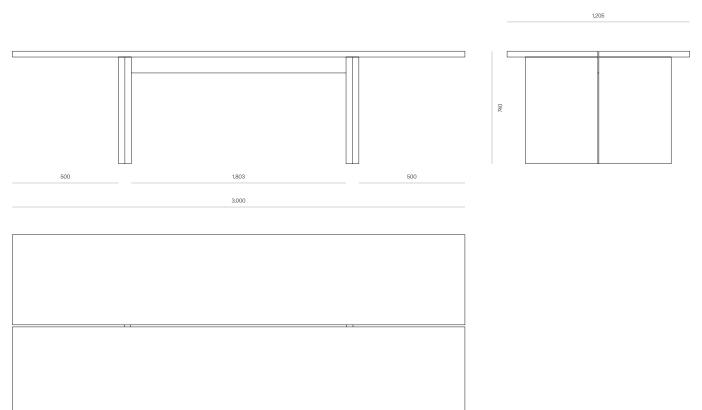
WOODWRIGHTS

SBR T01 DINING TABLE - 3000W X 1250D

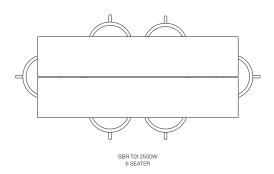
CODE

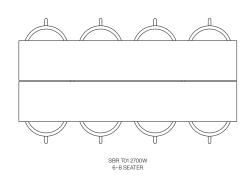
10391

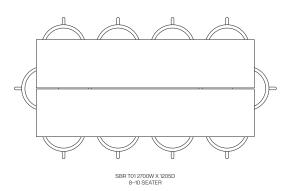
10-12 SEATER

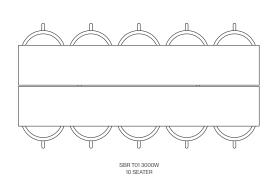


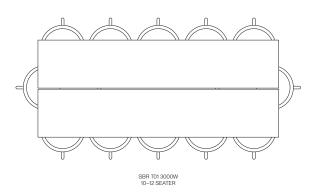
PRODUCT SPECIFICATION SHEET WOODWRIGHTS.CO.NZ











PRODUCT SPECIFICATION SHEET WOODWRIGHTS.CO.NZ